

ORED HEART DIAMONDS FRIENDSHIP BRACELET





Red Heart® Mini™ (1.6 oz/45 g; 72 yds/66 m)

1 ball Rose Bud (9774)

Note: 1 ball makes approx 8 bracelets.

Clipboard or tape.





CRAFT I SKILL LEVEL: INTERMEDIATE

ABBREVIATIONS

Approx = Approximately

Beg = Beginning

Cont = Continue

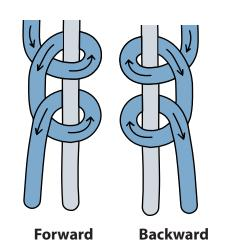
Tog = Together

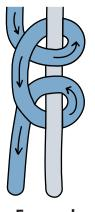
MEASUREMENTS

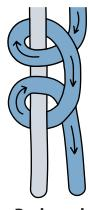
Approximately ½" x 11" [1.3 x 28 cm], excluding tassel.

INSTRUCTIONS

Note: Before working with Red Heart® Mini™ multi-shade yarn ball, wind off each color into separate balls, designating each shade as A, B, C or D as noted left.







Forward-**Backward**

Backward-Forward



CRED HEART DIAMONDS FRIENDSHIP BRACELET

Cut strands of A, B, C and D each 74" [188 cm] long.

Holding 4 strands evenly tog, fold strands in half and tie an overhand knot approx 1" [2.5 cm] from the folded edge. (Diagram 1)

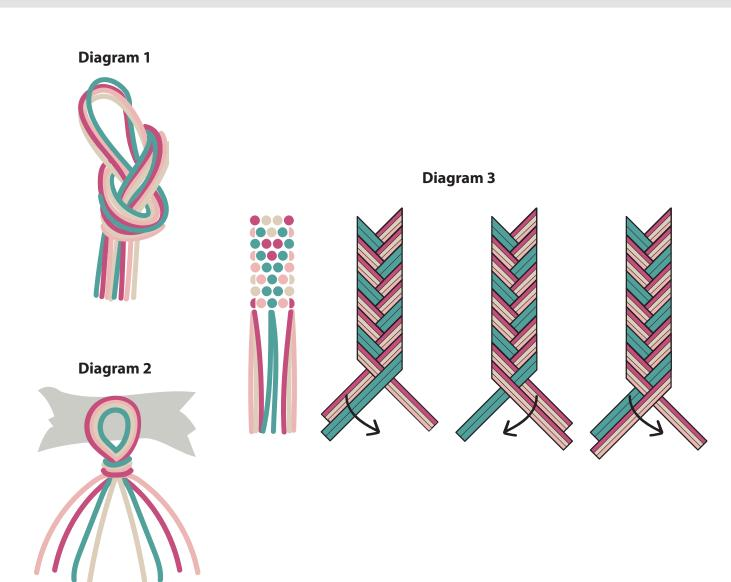
Secure overhand knot to a table with tape or place in a clipboard. Arrange strands as shown. (Diagram 2)

Beg with 1st row, make 2 Backward knots and 2 Forward knots.
Cont to follow Diagram 4 on page 3, rep rows 1 to 20 until work from base of knot measures approx 5" [12.5 cm]. **Note:** Each circle in Diagram represents 1 knot.

Finishing

Divide 8 strands into 3 groups and braid for 4" [10 cm]. (Diagram 3)

Fasten off with an overhand knot with all eight strands held tog. Trim ends evenly to 1" [2.5 cm].





CRED HEART DIAMONDS FRIENDSHIP BRACELET

